Use this tracker to confirm the progress of your data cleansing

24 • 03 • 2021

Supplier Master Data Cleansing Tracker 41%

Issue #4

Project Week 4

41% Completed

The tracker is issued weekly and based on data extracted from your live system

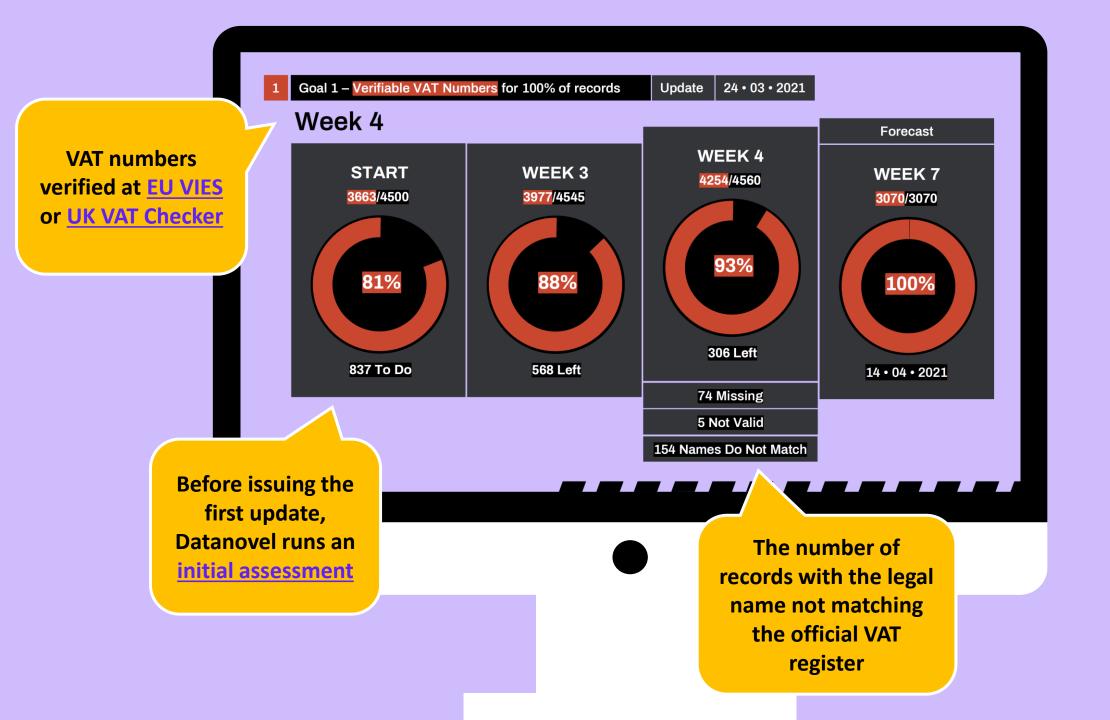
A spreadsheet with particular cases is provided for each of the following dashboards

In this example, cleansing of some essential supplier master data is tracked

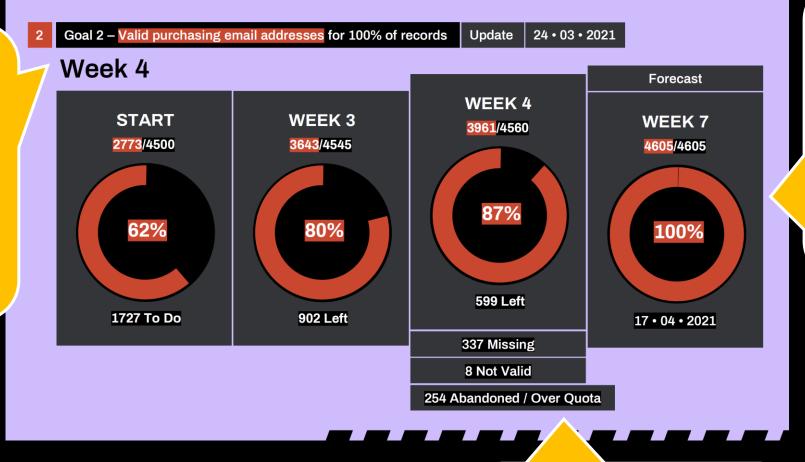
More data points can be added to the tracker at your request



An executive summary is useful for updating senior stakeholders about the data cleansing progress

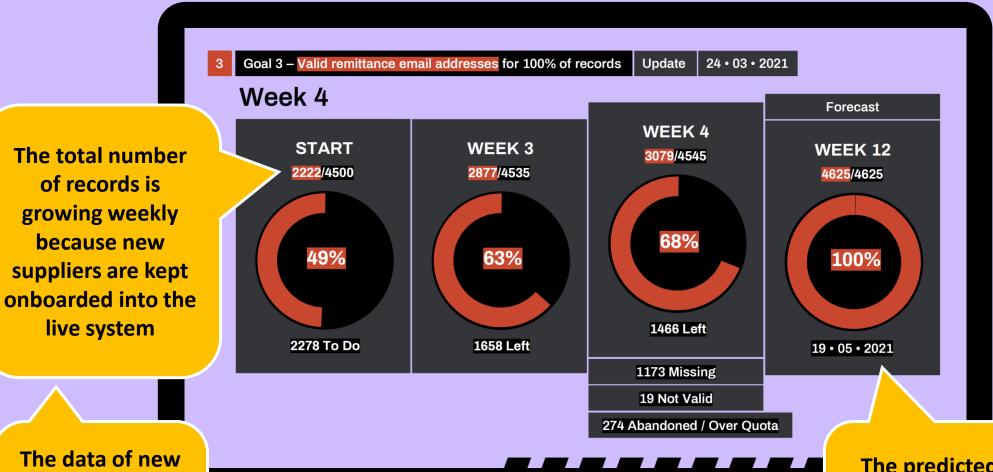


Checked with thirdparty email verifier who guarantees that over 95% of valid email addresses will not bounce



An evaluation of the week when the tracker might show 100% for a particular data point, based on the average weekly progress to date

The number of seemingly valid email addresses that actually will not receive your communication



The data of new suppliers automatically included in the assessment

The total number

of records is

growing weekly

because new

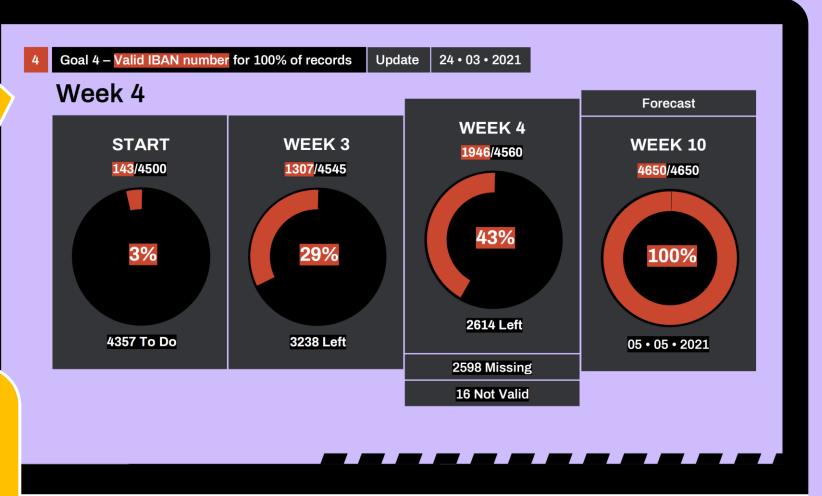
suppliers are kept

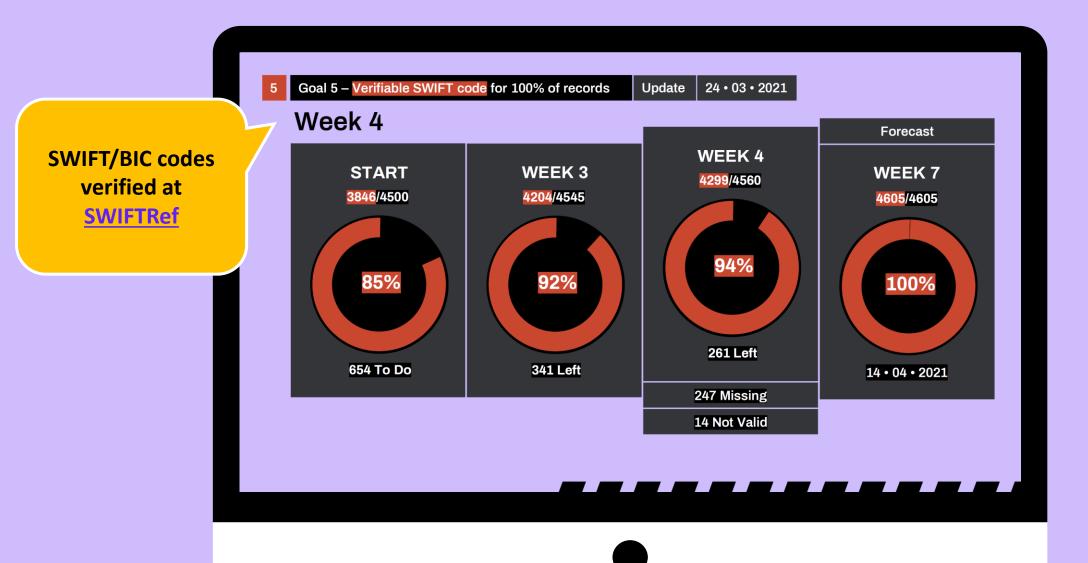
live system

The predicted issue date of the tracker with 100% completion in this data point

is checked
against ISO
13616:2007,
including a
check digit test

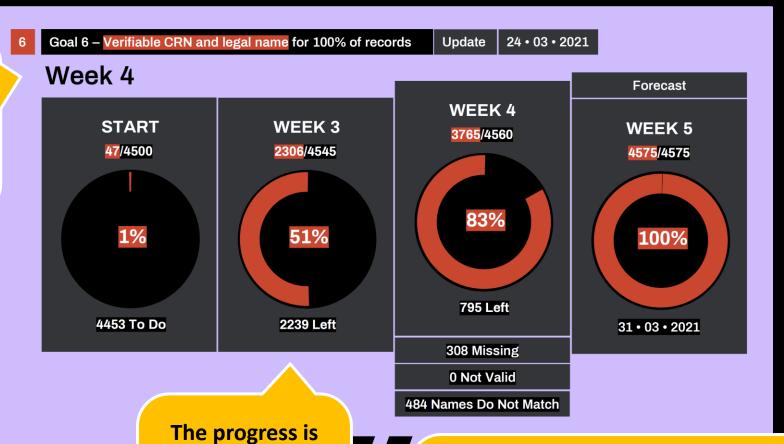
Supplier's
ownership of IBAN
is not checked and
should be a
concern of the data
cleansing process





CRN is verified at Companies House or OpenCorporates

The legal name is extracted and matched against the name on the record for verification



counted only
when CRN is
saved and legal
name is verified

Identification of legal entity for each supplier record and saving CRN are necessary for linking necessary duplicates and parents to children, and then restoring this hierarchy in the new system – see the following slide

Four types of relationships between records are possible in this example

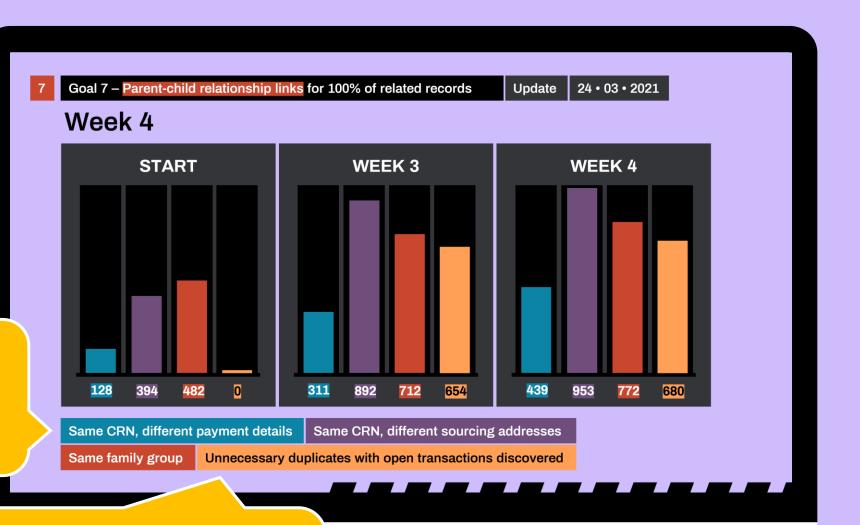
The method of linking each type of relationship depends on the used ERP/P2P/S2C system

Goal 7 - Parent-child relationship links for 100% of related records Update 24 • 03 • 2021 Week 4 **START** WEEK 3 WEEK 4 128 394 482 311 892 712 654 439 953 772 680 Same CRN, different payment details Same CRN, different sourcing addresses Same family group Unnecessary duplicates with open transactions discovered

If more relationships are saved, more purchasing power can be achieved

Saved links are verified using CRN

Supplier families are verified using PSC data

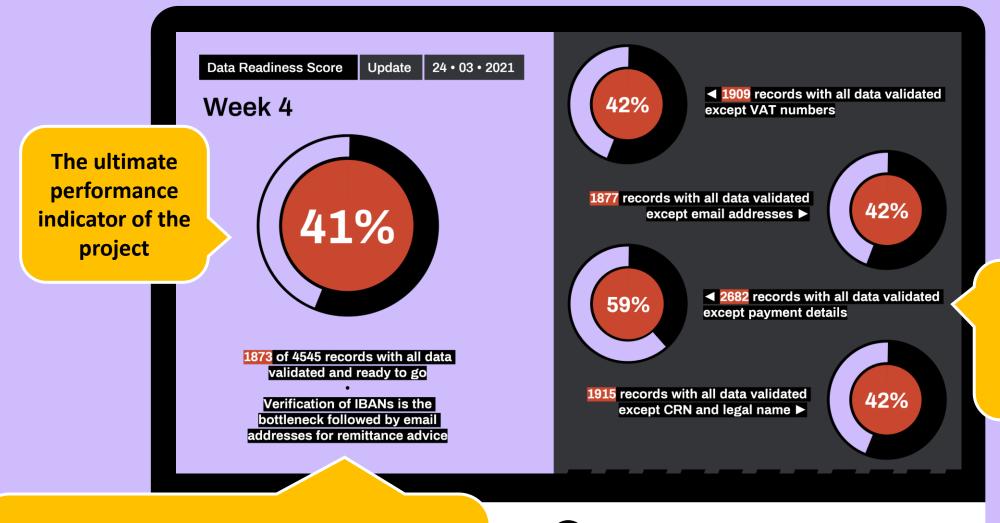


Unnecessary duplicates with open transactions should be cleansed and migrated in order to enable completion in the new system, and only then deactivated

Necessary

duplicates

Unnecessary duplicates without open transactions should be deactivated and not cleansed for saving the resource. Datanovel can assist in finding these before the data cleansing commences



The score to date, if IBAN and SWIFT codes are 100% completed

The data point that slows overall data improvement. In this example, IBAN numbers were completely missing at the beginning but the team is catching up on them quickly

A summary of progress in all dashboards is provided to empower corrective actions and discussions during weekly team meetings

Management Summary		Update	Project	Week 4	24 •	03 • 2021			
After 4 Weeks							Week 4		
	Done / Left To D		g. per Veek	Best Week		Days to completion ¹	Done	New issues ²	
Goal 1	<mark>591</mark> / 306	3 14	8 △ 43	Week 4		11 days	277	+7	ì
Goal 2	1189 / 59	9 29	7 △ 7	Week 4		11 days	318	+11	
Goal 3	<mark>857</mark> / 146	6 2	14 ▽ 4	Week 2		35 days	202	+13	
Goal 4	1803 / 261	L4 45	1 △ 63	Week 4		29 days	639	0	
Goal 5	<mark>453</mark> / 261	1	13 ▽ 6	Week 2		12 days	95	0	
Goal 6	<mark>3718</mark> / 79	5 93	0 △ 177	Week	3	5 days	1459	0	
1 – 5 working days per week 2 - new issues appeared during the week - process fix is required to stop data corruption									
Goal 7	439 ^Δ 128	952 ^{△ 61}	772 ^{△ 60}	680 △ ²	6				

Additionally, the report shows when the already altered data is being corrupted due to unrepaired BAU processes - a 'leaking tap' effect.

This estimation is based on the current average value and remaining issues



The report gives a big-picture perspective on the project, allowing timely provision of any additional support and resources

Order Datanovel Report

The report allows you to confirm the completion of data cleansing and obtain business value from your supplier master data, even before migration to the new system

www.Datanovel.com



